40×40×15 mm

San Ace 40WF 9WF type (A A A)



General Specifications

· Material Frame: Plastic (Flammability: UL 94V-0), Impeller: Plastic (Flammability: UL 94V-0)

See the table below. (L10 life: 90% survival rate for continuous operation in free air at 60° C, rated voltage) Expected life at 40° C is for reference only.

· Motor protection function Locked rotor burnout protection, Reverse polarity protection

For details, please refer to p. 573.

· Sound pressure level (SPL) At 1 m away from the air inlet · Storage temperature -30 to +70°C (Non-condensing)

· Lead wire ⊕Red ⊝Black Sensor Yellow

This fan can be used in environments with oil mist.*

Specifications

The models listed below have ribs and pulse sensors.

Model no.	Rated voltage	Operating voltage range	Rated current	Rated input	Rated speed	Max. airflow		Max. static pressure		SPL	Operating temperature	Expected life
	[V]	[V]	[A]	[W]	[min ⁻¹]	[m³/min]	[CFM]	[Pa]	[inchH ₂ 0]	[dB (A)]	[°C]	[h]
9WF0424H701	24	20.4 to 27.6	0.085	2.04	11300	0.195	6.9	80	0.32	38	-20 to +70	40000/60°C (70000/40°C)

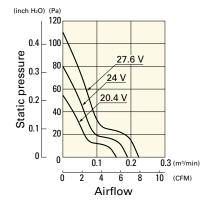
The following sensor and control options are available for selection.

Available for all models. Without sensor Lock sensor

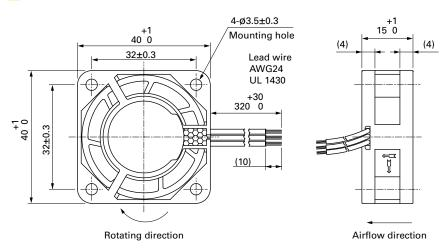
Airflow - Static Pressure Characteristics

9WF0424H701 With pulse sensor

Operating voltage range

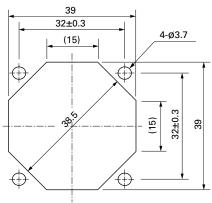


^{*} Environment where cutting oil creates oil mist. Conduct a product evaluation with the type of oil to be used.



Reference Dimensions of Mounting Holes and Vent Opening (unit: mm)

Inlet side, Outlet side



Options

Finger guards

page: p. 558

Model no.: 109-059, 109-059H