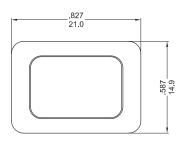
## **DPST Push Switch**

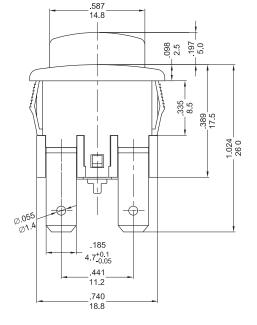
## multicomp

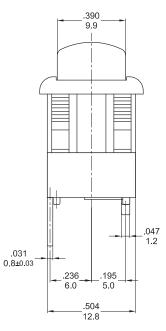
## Specifications:

Rating

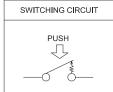
- Withstand Voltage **Contact Resistance** Insulation Resistance
- : 16A 125/250V AC (UL/CUL)
- 16(4)A 250V ~ T125/55 (VDE/ENEC/CQC)
- : 1,000V AC 1 minute
- : 20mQ initial (Max.)
- : 500V DC 100MΩ (Min.)







Dimensions : Inches/Millimetres Tolerances ±0.012"/0.3mm



ΜΟΙ

	X (Panel Thickness)	Y (Cutout Dimension)	Z (Cutout Dimension)
	0.75mm to 1.25mm	19.2 +0/-0.1mm	
	1.25mm to 2mm	19.4 +0/-0.1mm	12.9 +0.15/-0mm
Y	2mm to 3mm	19.8 +0/-0.1mm	

## Part Number Table

Description	Base Colour	Actuator Colour	Part Number
DPST Push Switch	Black	Black	MCPS-5-1M0-PNBB-SC
		Red	MCPS-5-1M0-PNBR-SC(B0RE)

Important Notice : This data sheet and its contents (the "Information") belong to the members of the Premier Farnell group of companies (the "Group") or are licensed to it. No licence is granted for the use of it other than for information purposes in connection with the products to which it relates. No licence of any intellectual property rights is granted. The Information is subject to change without notice and replaces all data sheets previously supplied. The Information supplied is believed to be accurate but the Group assumes no responsibility for its accuracy or completeness, any error in or omission from it or for any use made of it. Users of this data sheet should check for themselves the Information and the suitability of the products for their purpose and not make any assumptions based on information included or omitted. Liability for loss or damage resulting from any reliance on the Information or use of it (including liability resulting from negligence or where Group was aware of the possibility of such loss or damage arising) is excluded. This will not operate to limit or restrict the Group's liability for death or personal injury resulting from its negligence Multicomp is the registered trademark of the Group. © Premier Farnell plc 2012.

