XCKN2108G11





Main

Range of product	OsiSense XC
Series name	Standard format
Product or component type	Limit switch
Device short name	XCKN
Sensor design	Compact
Body type	Fixed
Head type	Multi-directional head
Material	Plastic
Body material	Plastic
Head material	Plastic
Fixing mode	By the body
Movement of operating head	Multi-directional
Type of operator	Spring return spring rod
Type of approach	Multi-directional approach
Cable entry	1 entry tapped for Pg 11 cable gland
Number of poles	2
Contacts type and composition	1 NC + 1 NO
Contact operation	Snap action

Complementary

By any moving part Screw-clamp terminals, clamping capacity: 1 x 0.342 x 1.5 mm² Zb Without 1.15 lbf.in (0.13 N.m) 3.28 ft/s (1 m/s)
Zb Without 1.15 lbf.in (0.13 N.m) 3.28 ft/s (1 m/s)
Without 1.15 lbf.in (0.13 N.m) 3.28 ft/s (1 m/s)
1.15 lbf.in (0.13 N.m) 3.28 ft/s (1 m/s)
3.28 ft/s (1 m/s)
R300, DC-13 (Ue = 250 V, le = 0.1 A) conforming to EN/IEC 60947-5-1 appendix A A300, AC-15 (Ue = 240 V, le = 3 A) , Ithe = 10 A conforming to EN/IEC 60947-5-1 appendix A
500 V degree of pollution 3 conforming to IEC 60947-1 300 V conforming to UL 508 300 V conforming to CSA C22.2 No 14
6 kV conforming to IEC 60664 6 kV conforming to IEC 60947-1
10 A cartridge fuse type gG
5000000 cycles, DC-13, 120 V, 4 W, operating rate: <= 60 cyc/mn, load factor: 0.5 conforming to IEC 60947-5-1 appendix C 5000000 cycles, DC-13, 24 V, 10 W, operating rate: <= 60 cyc/mn, load factor: 0.5 conforming to IEC 60947-5-1 appendix C 5000000 cycles, DC-13, 48 V, 7 W, operating rate: <= 60 cyc/mn, load factor: 0.5 conforming to IEC 60947-5-1 appendix C
5000000 cycles
1.18 in (30 mm)
7.2 in (183 mm)
1.18 in (30 mm)
0.39 lb(US) (0.175 kg)
(13-14)NO (21-22)NC

Environment

shock resistance	10 gn (duration = 11 ms) conforming to IEC 60068-2-27	
vibration resistance	25 gn (f = 10500 Hz) conforming to IEC 60068-2-6	
IP degree of protection	IP65 conforming to IEC 60529	
IK degree of protection	IK04 conforming to EN 50102	
overvoltage category	Class II conforming to IEC 61140 Class II conforming to NF C 20-030	
ambient air temperature for operation	-13158 °F (-2570 °C)	
ambient air temperature for storage	-40158 °F (-4070 °C)	
protective treatment	TC	
product certifications	CCC CSA UL	
standards	EN 60204-1 EN 60947-5-1 IEC 60204-1 IEC 60947-5-1 UL 508 CSA C22.2 No 14	

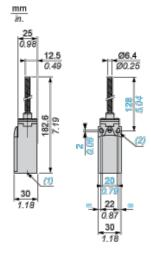
Offer Sustainability

Green Premium product	Green Premium product
Compliant - since 0953 - Schneider Electric declaration of conformity	Compliant - since 0953 - Schneider Electric declaration of conformity
Reference not containing SVHC above the threshold	Reference not containing SVHC above the threshold
Available	Available
Need no specific recycling operations	Need no specific recycling operations
WARNING: This product can expose you to chemicals including:	WARNING: This product can expose you to chemicals including:
Diisononyl phthalate (DINP), which is known to the State of California to cause cancer, and	Diisononyl phthalate (DINP), which is known to the State of California to cause cancer, and
Di-isodecyl phthalate (DIDP), which is known to the State of California to cause birth defects or other reproductive harm.	eDi-isodecyl phthalate (DIDP), which is known to the State of California to cause birth defects or other reproductive harm.
For more information go to www.p65warnings.ca.gov	For more information go to www.p65warnings.ca.gov

Contractual warranty

Warranty period 18 months

Dimensions

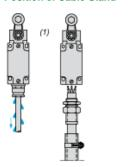


- (1) 1 tapped entry for Pg 11 cable gland
- (2) \varnothing : 2 elongated holes \varnothing 4.3 x 6.3 on 22 mm centres, 2 holes \varnothing 4.3 on 20 mm centres.



Mounting with Cable Entry

Position of Cable Gland





- (1) Recommended
- (2) To be avoided

Wiring Diagram

2-pole NC + NO Snap Action

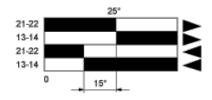


Characteristics of Actuation

Switch Actuation by Any Moving Part



Functionnal Diagram





- (1) Closed
- (2) Open
- (3) Tripping
- (4) Resetting