

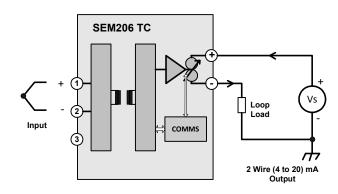
Status Instruments Ltd, Status Business Park, Gannaway Lane, Tewkesbury, Gloucestershire, UK, GL20 8FD Web Page: www.status.co.uk email: sales@status.co.uk Technical Support : support@status.co.uk Tel: +44 (0) 1684 296818 Fax: +44 (0) 1684 293746

SEM206/TC USER GUIDE

SMART HEAD MOUNTED ISOLATED TRANSMITTER INPUT THERMOCOUPLE TWO WIRE (4 to 20) mA









Important - Please read this document before any installing.

Every effort has been taken to ensure the accuracy of this document, however we do not accept responsibility for damage, injury, loss or expense resulting from errors and omissions, and we reserve the right of amendment without notice.



IMPORTANT - CE & SAFETY REQUIREMENTS

Product must be mounted, inside a suitable enclosure providing environmental protection to IP65 or greater.

To maintain CE EMC requirements, input wires must be less than 3 metres.

The product contains no serviceable parts, or internal adjustments, no attempt must be made to repair this product. Faulty units must be returned to supplier for repair,

This product must be installed by a qualified person. All electrical wiring must be carried out in accordance with the appropriate regulations for the place of installation.

Before attempting any electrical connection work, please ensure all supplies are switched off.

ABSOLUTE MAXIMUM CONDITIONS (To exceed may cause damage to the unit) :-

Supply Voltage

Current with over voltage

Input Voltage

Ambient

 $\pm\,30\,\,\text{V}$ dc (Protected for over voltage and reverse connection)

± 100 mA

±3 V between any terminals

(-40 to 85) °C Humidity (10 to 95) % RH (Non condensing) Temperature

PRODUCT SPECIFICATION

Please refer to the product data sheet for full specification, available to download at www.status.co.uk.

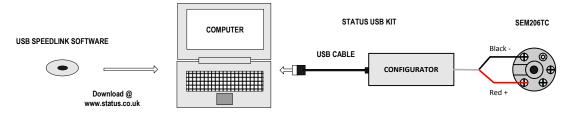
RECEIVE AND UNPACKING

Please inspect the packaging and instrument thoroughly for any signs of transit damage. If the instrument has been damaged, please notify your supplier immediately.

CONFIGURATION



IMPORTANT Do not attempt to configure the SEM206TC when connected to a loop supply.



The following parameter can be configured by simply entering as prompted by the software package.

- · Input type (K,J,E,N,T,R,S,mV)
- · Low range
- · High range · Burnout (direction of output current on sensor burnout)

= 0 = 1000 Units

Factory default:

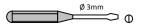
Input type

ELECTRICAL INSTALLATION



TURN OFF SUPPLY BEFORE WORKING ON ANY ELECTRICAL CONNECTION

Screw Driver



INPUT CONNECTION

Thermocouple inputs must use correct compensation cable.

To maintain CE compliance cable length must be less than 3 Metres. Do not connect terminal 3.

OUTPUT CONNECTION

Use twisted pair or screened cables for cable lengths greater than 30 Metres. Max cable length 1000 Metres. Ensure loop is grounded at one point.

