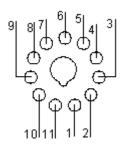
## Socket

### **3** Pole

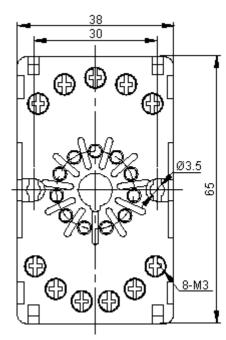


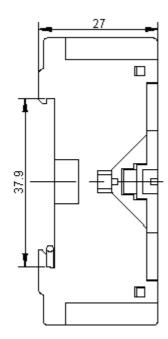


Wiring Diagram



#### **Outline Dimensions**





**Dimensions : Millimetres** 

www.element14.com www.farnell.com www.newark.com



## **3** Pole

#### **Specifications :**

Rated current	: 10A
Characteristic :	
Ambient temperature	: -40°C to 70°C
Rated voltage	: 250 V ac
Minimum dielectric strength	: 2,000 V ac
Module	: Non-available
Wire strip length	: 7 mm
Maximum wire size	: 1 × 4/2 × 1.5 <sup>2</sup> mm
Terminal torque	: 0.6 Nm

#### Approval



#### **Part Number Table**

Description	Part Number
Socket, Din/Surface, 11 Pin	MCCDSB-11

Important Notice : This data sheet and its contents (the "Information") belong to the members of the Premier Farnell group of companies (the "Group") or are licensed to it. No licence is granted for the use of it other than for information purposes in connection with the products to which it relates. No licence of any intellectual property rights is granted. The Information is subject to change without notice and replaces all data sheets previously supplied. The Information supplied is believed to be accurate but the Group assumes no responsibility for its accuracy or completeness, any error in or omission from it or for any use made of it. Users of this data sheet should check for themselves the Information on use of it (including liability for loss or damage resulting from any reliance on the Information or use of it (including liability resulting from negligence or where the Group was aware of the possibility of such loss or damage arising) is excluded. This will not operate to limit or restrict the Group's liability for death or personal injury resulting from its negligence. Multicomp is the registered trademark of the Group. © Premier Farnell pic 2011.



# multicomp