
Radial Ceramic Case Resistors Wirewound / Metal Oxide



SQM Series

- 2 to 10 watts
- Resistance 0R1 to 200K
- High overload capability
- Flameproof case
- Small PCB footprint
- RoHS compliant

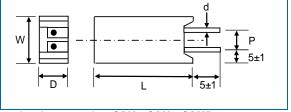


Electrical Data

		SQM2	SQM3	SQM5	SQM7	SQM10	
Power rating at 70°C	watts	2	3	5	7	10	
Resistance range ohms	Wirewound	0R1 - 27R	0R1 - 39R	0R1 - 47R	0R1 - 680R	0R1 - 910R	
resistance range onins	Metal Oxide	30R – 33K	43R – 56K	51R – 100K	750R - 200K	1K0 - 200K	
Limiting element voltage	volts dc or ac rms	150	300	350	500	750	
Thermal impedance	°C/watt	50	45	30	28	23	
Isolation voltage volts		1000					
TCR	<20R: ± 400, 20R: ± 350						
Resistance Tolerance %		±5					
Standard Values	E24						
Ambient temperature range	-55 to +155°C						

Physical Data (all dimensions in mm, weights in g)

,		`			٠,	
Туре	L ± 1.0	W ± 1.0	D ± 1.0	P ± 1.0	d ±0.05	Weight Nom.
SQM2	20	11.5	7.5	5	0.7	4.3
SQM3	25	12.5	8.5	5	0.7	5.6
SQM5	25	12.5	9	5	0.8	6.3
SQM7	38	12.5	9	5	0.8	10.7
SQM10	50	12.5	9	5	0.8	13.4



Leads centered on SQM2, SQM3, SQM5 Leads offset as shown on SQM7, SQM10

Construction

A high purity ceramic rod, with force fit end caps onto which is wound a wire element: or a deposited metal oxide film (depending on value). The element is fitted into a ceramic case with fireproof insulation cement.

General Note

Welwyn Components reserves the right to make changes in product specification without notice or liability. All information is subject to Welwyn's own data and is considered accurate at time of going to print.



Radial Ceramic Case Resistors Wirewound / Metal Oxide

SQM Series



Termination Details:

Material The 100% Sn finish copper lead wires are internally welded to the resistance element end caps.

Solderability The terminations meet the requirements of IEC 115-1 Clause 4.17.3.2

Strength The terminations meet the requirements of IEC 86.2.21

Marking: Type reference, resistance value and tolerance are legend marked onto the upper surface.

Flammability: The resistor will not burn under any condition of applied temperature or overload.

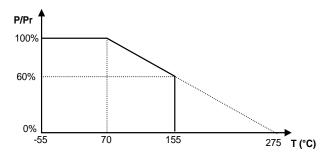
Solvent resistance: The body protection and marking are resistant to all normal industrial solvents suitable for printed circuits

Performance Data

		Maximum		
Load at rated power (1000hrs at 70°C)		<100K, 5%; 100K, 10%		
Derating from rated power at 70°C		See Graph		
Short term overload *		5% +0.05		
Damp heat steady state (56 days, 40°C, ≥90% RH)		5% +0.05		
Temperature rapid change (5 cycles -55°C to +155°C)		2% +0.05		
Resistance to solder heat		1% +0.05		
Voltage Proof (1kV for 60s)		No evidence of flashover, mechanical damage, arcing or insulation breakdown		
Solderability		Min. 95% coverage		

^{*} Wirewound: the lower of 5x rated power, or 2.5x LEV for 5s Metal Oxide: the lower of 6.25x rated power, or 2.5x LEV for 5s

Derating Curve



Ordering Procedure

Example: SQM3 at 1.2 kilohms and 5% tolerance bulk packed in a box of 3000 pieces -

